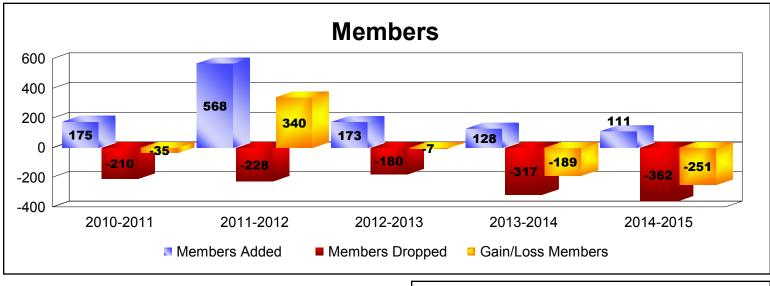
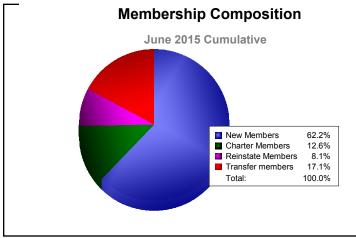
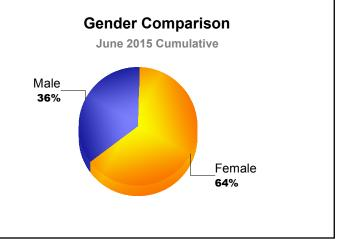
Year	New Clubs	Dropped Clubs	Gain/ Loss Clubs	New Members	Charter Members	Reinstate Members	Transfer Members	Total Member Added	Total Members Dropped	Gain/ Loss Members
2010-2011	0	-3	-3	153	1	13	8	175	-210	-35
2011-2012	4	-4	0	305	238	9	16	568	-228	340
2012-2013	0	-1	-1	162	1	4	6	173	-180	-7
2013-2014	1	-1	0	95	21	2	10	128	-317	-189
2014-2015	0	-4	-4	69	14	9	19	111	-362	-251
Average	1	-3	-2	157	55	7	12	231	-259	-28
4 3 2 1 0 -1 -2 -3 -4	0-3	-3	4	0	0	-1	1	0 0	-4 -4	
-4	2010-2011		2011-2012		2012-20		2013-2014 Gain/Loss Clubs		2014-2015	







MBR0065